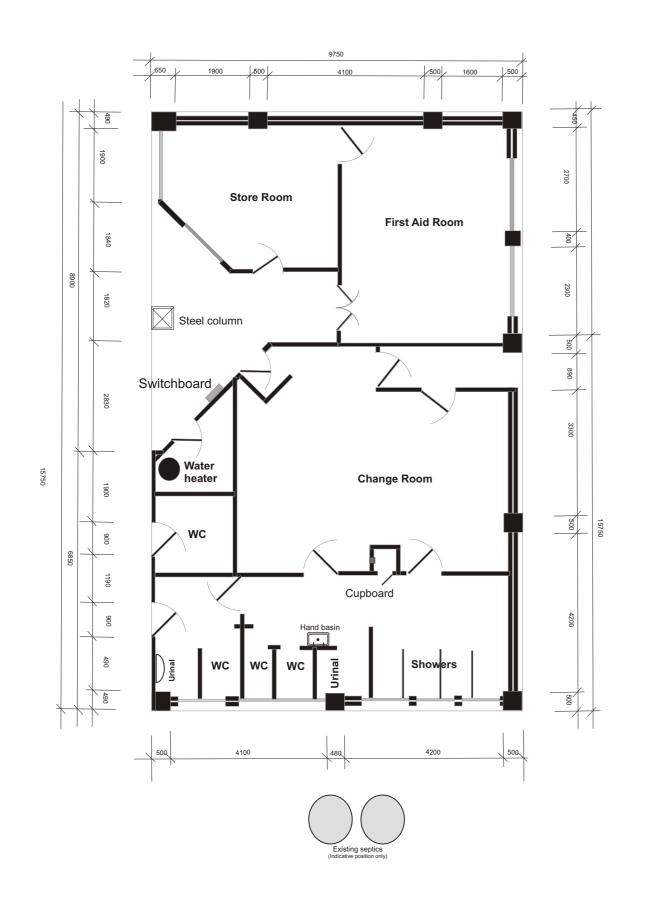
Proposed
Renovations and Extensions
to the
"Old" Change Rooms
at
McLean Park Oval
for the
Shire of Denmark

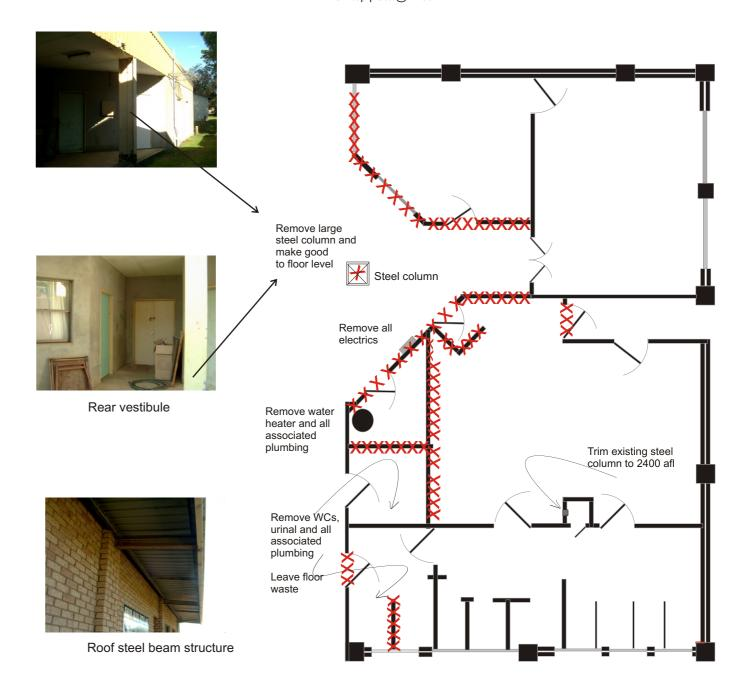
Summary of Scope of Work

- 1. Remove existing roof and roof support structure, some walls and lower all other walls to create new ground floor top plate.
- 2. Construct new ground floor walls.
- 3. Add upper floor Coach's, Time-keeper / Media boxes and stairs.
- 4. Add covered verandah including terraces for (future) seating
- 5. Render (1 coat) external walls and paint externior and interior (inc First Aid Room)
- 6. Upgrade electrical.
- 7. Upgrade plumbing inc new hot water system
- 8. Install new floor tiles to un-tiled floors and upstairs.
- 9. Construct concrete ramp to edge of embankment to oval and to rear access.





- Remove all of the existing roof structure and the wall structures (shown by 'X') and make good to the existing floor.
 All other existing walls and pillars to be lowered to create new top plate @ 2700



2 - EXISTING FLOOR PLAN

N

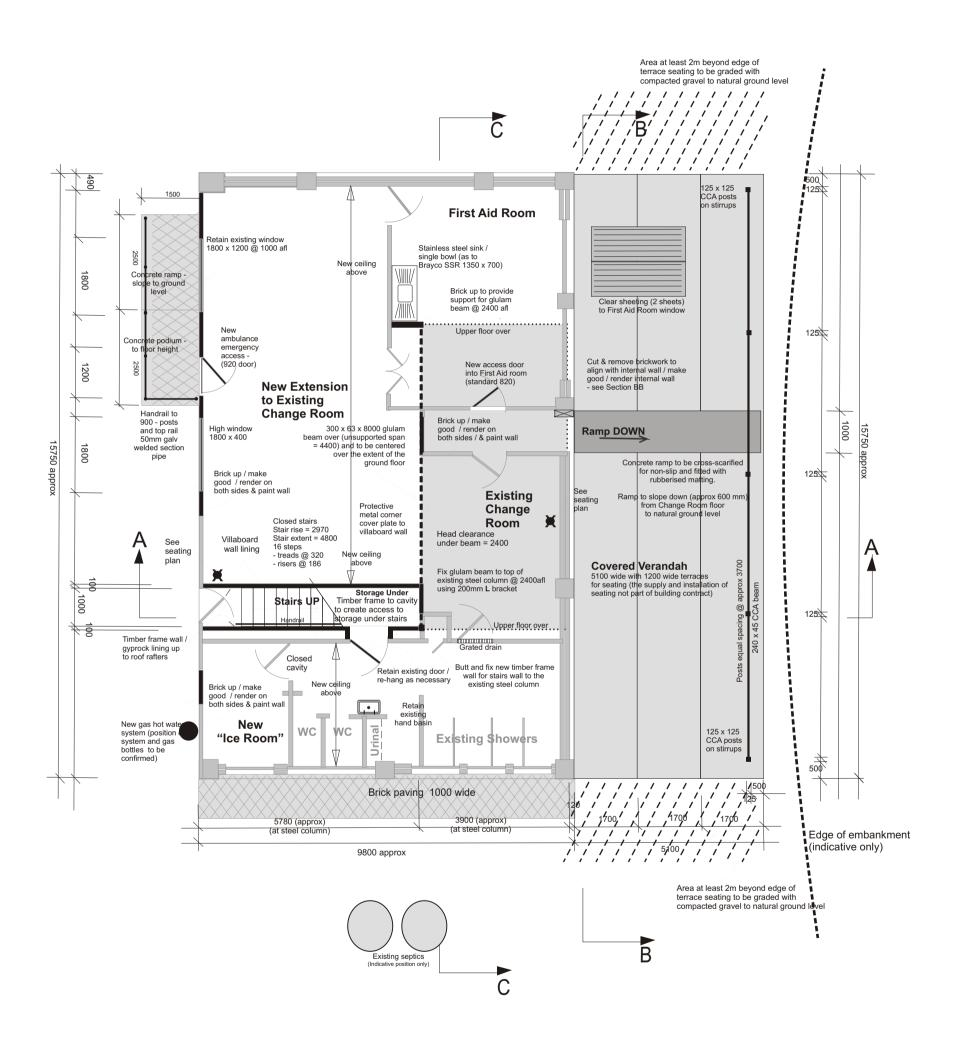
Builder to check all dimensions on site

3 - DEMOLITION PLAN


N



Builder to check all dimensions on site

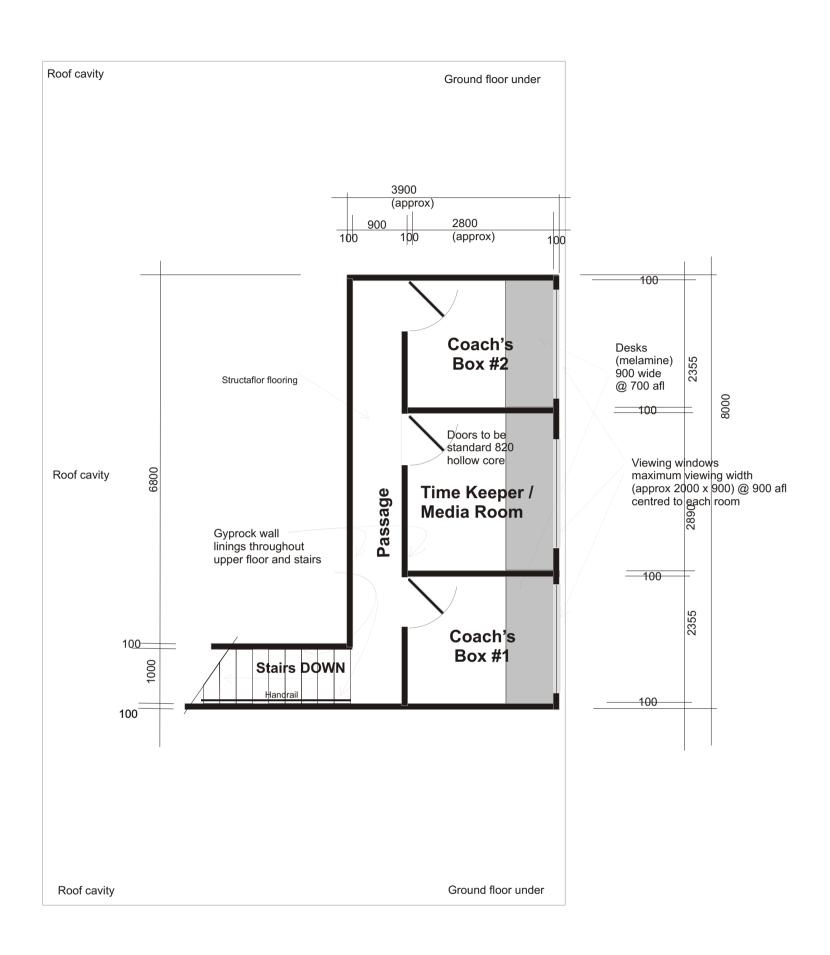


4 - GROUND FLOOR RE-CONSTRUCT

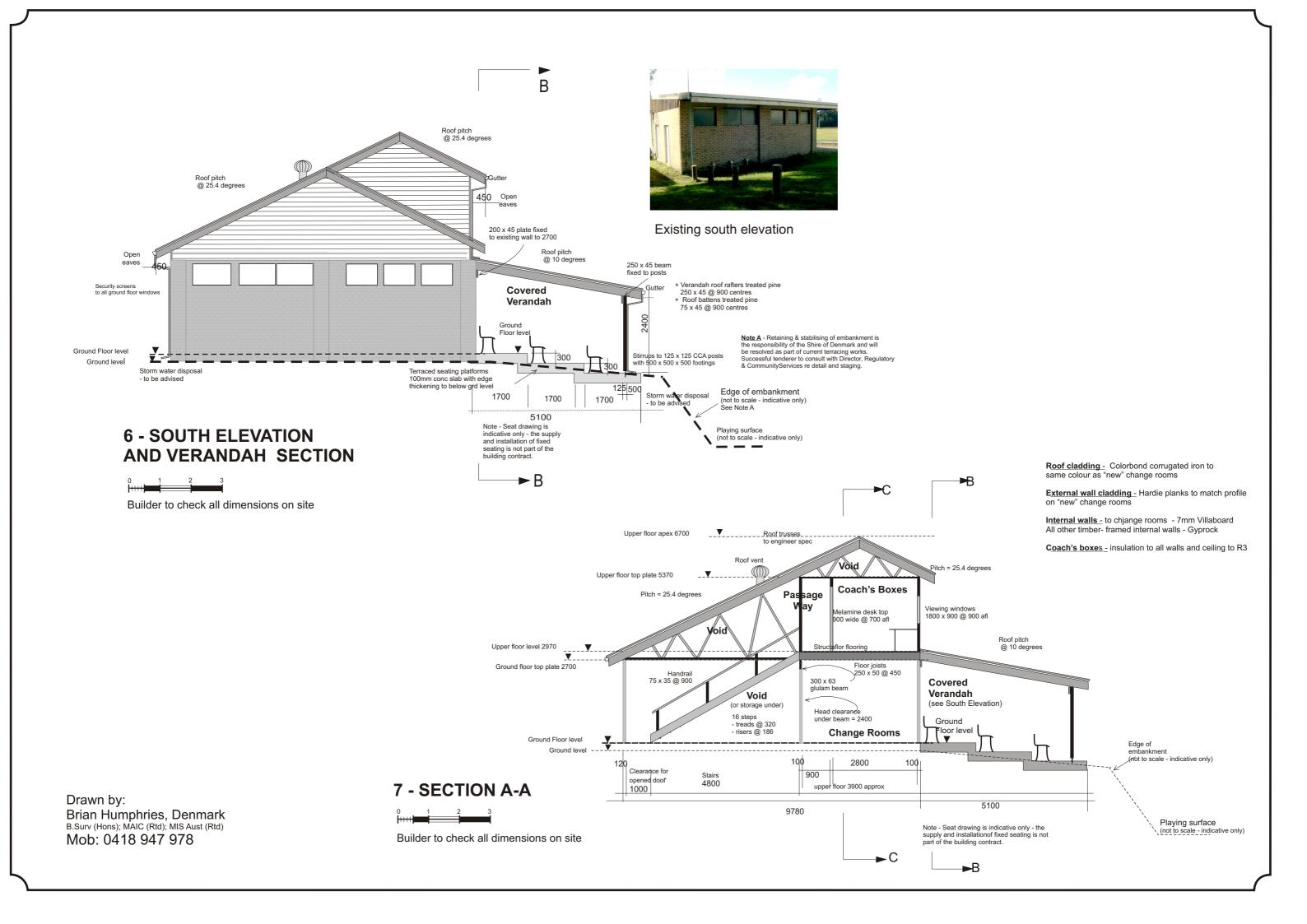


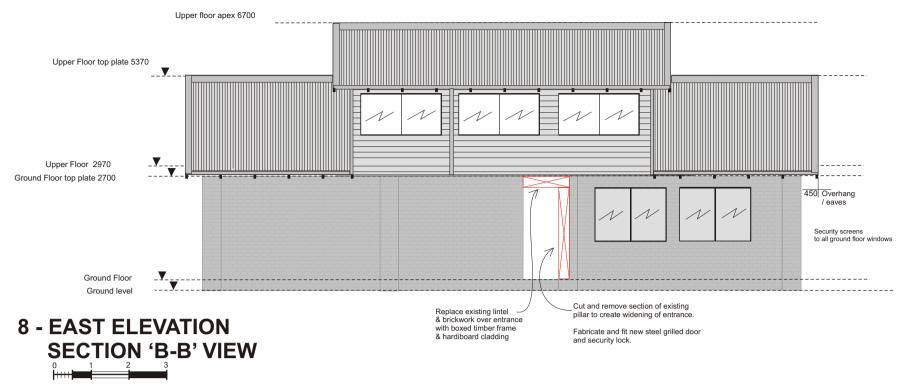
N

Builder to check all dimensions on site

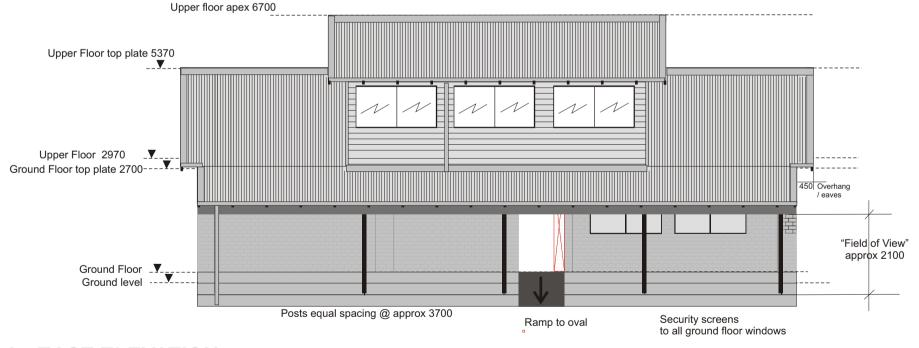


N 5 - UPPER FLOOR





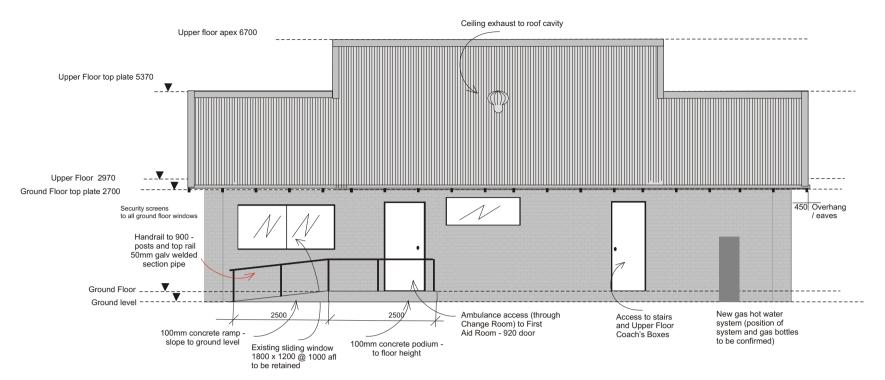
Builder to check all dimensions on site



9 - EAST ELEVATION VERANDAH VIEW

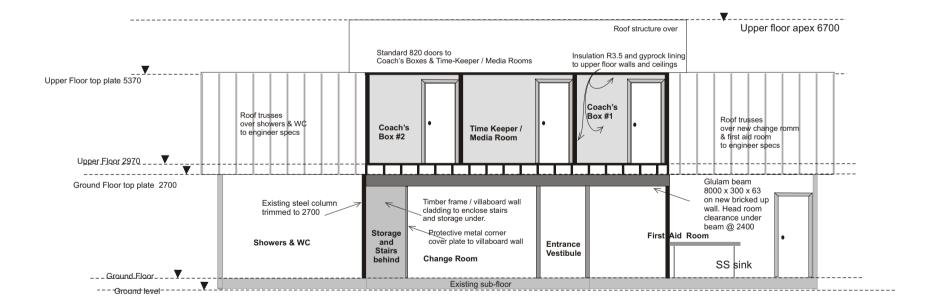


Builder to check all dimensions on site



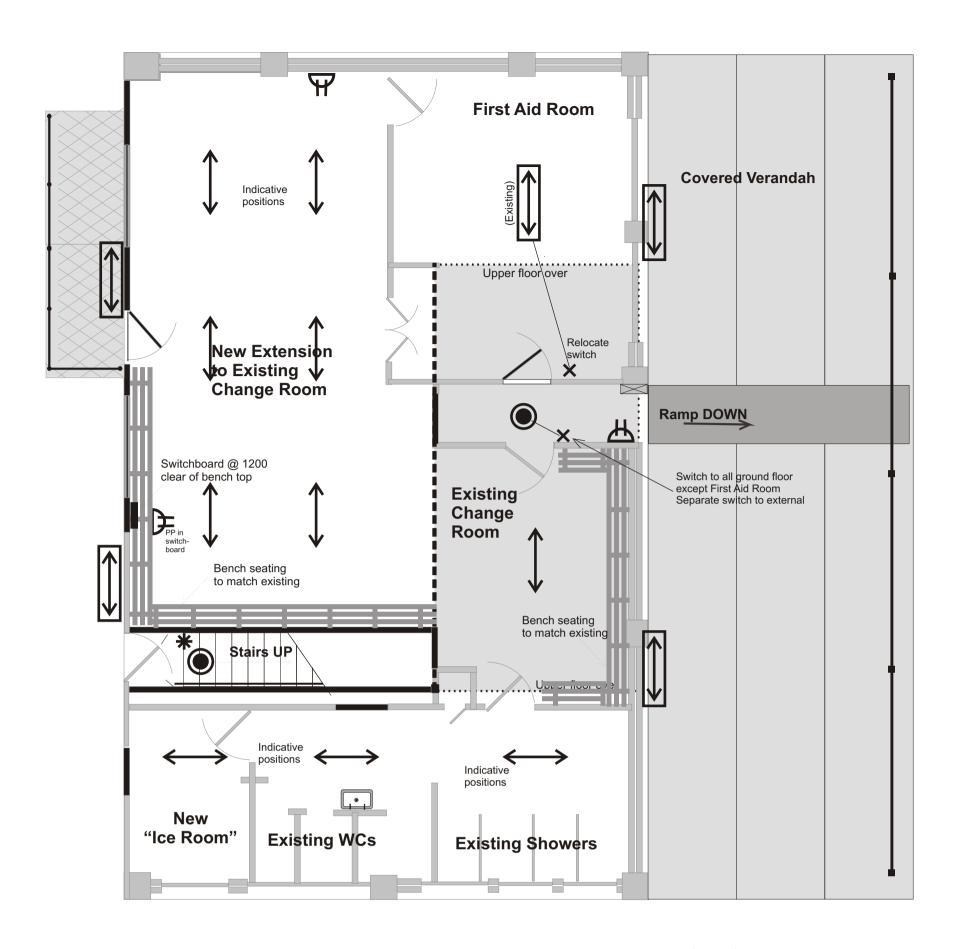
11 - WEST ELEVATION

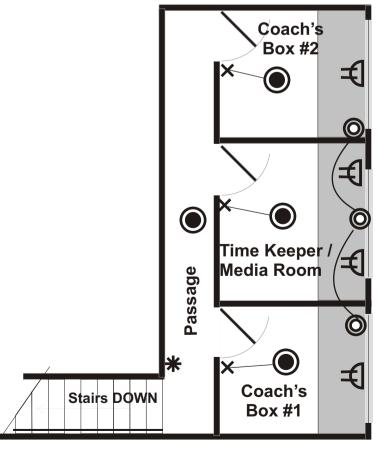




10 - SECTION 'C-C'

0 1 2 3
Builder to check all dimensions on site





Open 50mm conduit for telephone and data cabling through to First Aid Room for external pickup

N

Double fluro (impact resistant)

Batten holder

Security fluro (same as new toilets)

Double power point

Two way switch

Switch

50mm conduit

10 - ELECTRICAL, PLUMBING & SEATING PLANS

0 1 2 3

Builder to check all dimensions on site

1 OFF / 500 X 120 Signwhite colourbond



1 OFF / 500 X 120 Signwhite colourbond



1 OFF / 500 X 180 Signwhite colourbond

COACH'S BOXES TIME-KEEPER & MEDIA ROOMS

5 OFF / 300 X 120 2 ply laminate / black on white

COACH BOX 1 COACH BOX 2

TIME-KEEPER &
MEDIA ROOM

FIRST AID ROOM

FIRST AID ROOM (Exit Only)

General specifications

- 1. Skirtings 92 x 18 MDF bull nose profile
- 2. Architraves int. 67 x 18 MDF bull nose profile
- 3. Sill reveals 92 x 32 sq edge MDF with shoulder to extend 40mm beyond jamb reveals
- 4. Bird board between trusses 90 x 35 blue pine
- 5. To all ceilings (including Change Rooms) lay down R3.5 polyester batts fit snug and tight
- 6. Time keeper and Coach's boxes bench painted MDF
- 7. All locks (including padlocks to front grill door but excluding First Aid Room) keyed to Shire master lock system
- 8. Club room all keyed alike
- 9. Install maximum size sliding aluminium viewing windows (approx 2000 x 900) with fly screens to Coach's Boxes and Time-Keeper/Media Room.
- 10. Gyprock cornices 75mm
- 11. Shower soap holders CP renew screw fixed to tiles
- 12. Security screens to all ground floor windows
- 13. Security door to external stairway door
- 14. Verandah rafter and battens treated pine
- 15. Handrail see stairs timber
- 16. Handrail external emergency entrance 50mm dia Galv welded pipe sections
- 17. Entire roof engineered trusses clad with colourbond over tuff wrap
- 18. Stair construction cut pine stringers / enclosed MDF treads / clear finish / abutting walls to be timber framed and lined with gyprock to roof height.
- 19. Ceiling and linings to Change Room Extension all 7mm Villaboard
- 20. New door to First Aid room re-use an existing door
- 21. External render one coat and paint to match Club Rooms with anti graffiti inc Entry Vestibule
- 22. Lever-handled escape doors (Lockwood equivalent) to all locking doors (external to stairs, external Ambulance entry and First Aid Room) / lever-handled passage sets to other doors
- 23. 12 off coat hooks above bench seats
- 24. Floor coverings allow \$120sq m for supply and lay non-slip tiles

Plumbing Specifications

- 1. Hot water system 2 x Infinity 26 plumbed to existing
- 2. All taps to wash basin and shower CP water saver time lapse type
- 3. Sink in First Aid Room with hands free taps
- 4. Storm water disposal to be confirmed
- 5. Vandal proof shower heads and taps
- 6. Floor waste to Ice Room to be retained
- 7. Builder to allow for concrete slabs for 2 gas bottles plus lockable security cage placement to be confirmed
- 8. 90mm PVC down pipes painted to match
- 9. Colourbond roof gutter to match

Other

- 1. Colour scheme including tiles,internal walls, aluminium windows and colourbond cladding and roofing to be confirmed
- 2. Tactile strips to Ramps (re entry and to Oval) and to external door to AS1428.1 2009
- 3. Signage (see separate specification)

